# Mobile Application for Bus Ticket Booking Effectiveness

Alfia Candra Kusumapratiwi Yogyakarta University of Technology Yogyakarta, Indonesia

### ABSTRACT

The development of information technology is growing so rapidly that it affects all aspects of life. The rapid progress of technology has exerted a profound impact on the everexpanding tourism industry [1]. In the midst of the rapid development of science and technology, many bus tickets are still booked manually, this method is less effective and efficient. Therefore, in order to mitigate such drawbacks, this study improves upon the previous reservation method by introducing scheduling through the system [2]. In fact, the adoption of these systems, together with a good implementation strategy, enhances the strengths of a business, while mitigating its weaknesses [3]. The goal is to build an effective online-based ticket booking application. The system is expected to solve the problems that occur and can increase effectiveness and efficiency so that services will be better than the existing system. So that services will be better than the existing system.

# **General Terms**

Android, Flutter, Laravel, Ticket Booking, Bus

# **Keywords**

Booking Application, Bus Ticket, Business, Efectiveness

# **1. INTRODUCTION**

In today's world, we are faced with various uncertainties, such as pandemics and epidemics, regional military conflicts, climate change-related disasters, the global financial crisis, and other unexpected events, which make decision-making challenging. The transportation industry, being a service industry, is particularly vulnerable to dynamic uncertainties from both the demand and the cost sides [4]. There are many aspects that are problematic due to poor system performance. By examining this data, travel companies can enhance their ability to deliver customized and pertinent products and services to their customers, ensuring a more personalized and fitting experience for each individual [5].

The competition factor in attracting customers is also getting tougher, especially for transportation service providers. Some transportation service providers have utilized the internet as a medium to introduce and improve their services to customers. The high level of popularity of social internet services has led to new threats to national security due to information operations in the information space of services [6]. So this research will utilize the role of the internet to facilitate bus ticket booking to be more effective.

This system was created with the dart and PHP programming languages and the flutter and laravel frameworks. all data regarding ticket bookings will be stored through a database managed by MySQL. Their performance is compared using a common CRUD operations [7]. User data and admin data can be connected to the API (application programming interface). API recommendations greatly alleviate the selection burdens of enterprises in identifying potential useful APIs to meet their Anita Fira Waluyo Yogyakarta University of Technology Yogyakarta, Indonesia

business demands [8]. Therefore, this research attempts to reconfigure how consumers perceive information disclosure, while their personal information can also be used safely and effectively [9].

#### 2. RESEARCH METHOD

The development of component-based systems and service oriented systems is currently an important area in software engineering [10]. As the number and complexity of software to automate systems is increasing, software engineering in this domain is becoming increasingly important [11]. The system designed is an android-based bus ticket booking system so that customers can book bus tickets online. This system can also provide bus schedules that are still available up to date.

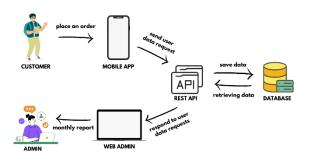


Fig. 1 Architecture Diagram

Based on the architecture diagram above, it can be seen that customers who act as users can place orders through the mobile application. Meanwhile, the admin will receive monthly reports through the admin website. Customer data will be sent to the database via Rest API, and then will be sent to the admin via the website. The emergence of web application programming interfaces (referred to as APIs hereafter) defines a new way of making applications easier to develop, driving innovations of new technology with limited resources [12].

# 2.1 Data Collection Procedure

Collecting and organizing data to understand and answer realworld questions is an increasingly important skill in our current world [13]. The data collection procedure was carried out using 3 stages namely the direct observation or observation stage, the interview stage and the literature study stage.

#### 2.1.1 Direct Observation (Observation)

Data collection is done by direct observation directly at the Yani Transportation Company which is located at Dongkelan, Panggungharjo, Sewon, Bantul. Observation Observation is carried out by observing order transaction activities, booking transactions, recording bookings, and the payment and report generation process that takes place at PO Yani Transport.

# 2.1.2 Interview

Data collection was carried out through interviews with Mrs. Yani as the owner of PO. Yani Transport directly, the things that were asked. The things that were asked or the contents of the interview were about the bus ticket booking process, the payment process, the report generation process, and the report generation process and the transaction process carried out by PO. Yani Transport so far. This interview provides results so that researchers understand what is needed by the company about the system to be created.

# 2.1.3 Literature Study

Literature study is a method of collecting data by studying and recording written document data from books and journals related to the research to obtain the theoretical basis of the data needed.

# 2.2 System Design Logic

The system design uses Data Flow Diagram (DFD) as a data flow method and ERD (Entity Relationship Diagram) as data modeling. DFD has been constructed using [open-source software tools that provide users with different shapes and environments [14]. The data design process uses a Data Flow Diagram (DFD) which is divided into context diagrams, DFD level 1 and DFD level 2.

#### 2.2.1 Context Diagram

Context diagram is a diagram that consists of one process and describes the scope of a system. This system is used by the admin who will manage all master data and can view booking reports from the system. Users can make ticket reservations and make payment processes.

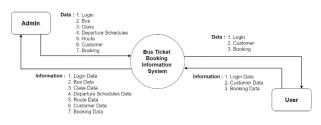


Fig. 2 Context Diagram

# 2.2.2 Level Diagram

A level diagram is a diagram that illustrates the overall process functions in the system in stages. Level diagrams are used to prepare for drawing data flow diagrams (DFDs) to lower levels. Even lower levels. In the level diagram there are logins, master data, transaction data, and reports. In the level diagram there are login, master data, transaction data, and reports. In the master data there are bus, schedule, route, and class data. In the transaction data there is booking data and payment data. In the report there is a financial report for the admin.

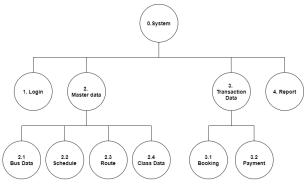


Fig. 3 Level Diagram

# 2.2.3 Data Flow Diagram (DFD)

This DFD (Data Flow Diagram) will explain the login process which has two access rights, namely admin and user. The login process has two access rights, namely admin and user. The process of adding login data, bus data, schedule data, route data, class data, user data and managing bookings is carried out by the admin. The process carried out by the user is the process of booking tickets, logging in as a user and making payments with a payment code that has been determined by the system. Existing confidentiality analyses on DFDs support either information flow control or access control, which are the most common confidentiality mechanisms [15].

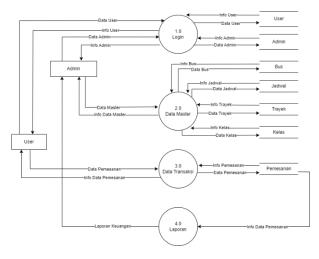


Fig. 4 Data Flow Diagram

#### 2.2.4 Entity Relationship Diagram (ERD)

Entity Relationship Diagram (ERD) is a diagram used to design a database that is used to show the relationship between visible entities or objects and their attributes. This information is invaluable for designing top-down approaches where algorithms are used to determine what scenarios give better results [16].

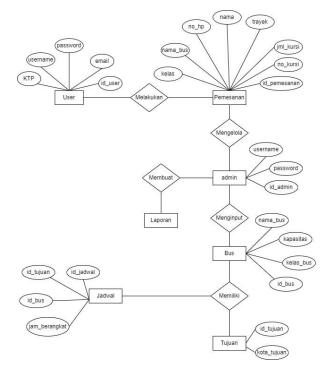


Fig. 4 Entity Relationship Diagram

# 2.2.5 Table Relation

Relationships between tables are depicted with lines connecting between each table.

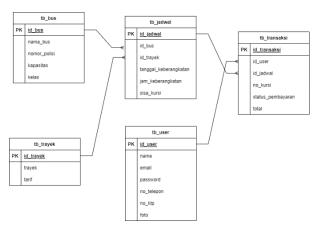


Fig. 5 Table Relation

# 2.3 Physical Design

Interface design is the communication mechanism between the user and the system. The interface can receive information from the user and provide information to the user to help the search flow.

#### 2.3.1 Admin Login Page

This login page is the initial page when the admin enters the home page to manage the data that will be added to the order. Admins must have an email and password first to be able to enter the home page.

	Admin L	ogin
Username		
Password		
		Login

Fig. 6 Admin Login Page

# 2.3.2 Home Page

The home page is the first page after the admin can log in. The admin home page can manage the data in it such as bus data, schedule data and destination data.

Admin	÷				
Dashboard	No	Nama	Usia	Alamat	No. telp
List Order	1	Alit Susanto			
	2				
Jadwal	3				
Tujuan	4				
rujuan	5				
Bus	6				
ware and the second	7				
Laporan	8				

Fig. 7 Home Page

# 2.3.3 Order List Page

On this page there is a display when the admin wants to check the list of orders that have been placed by users

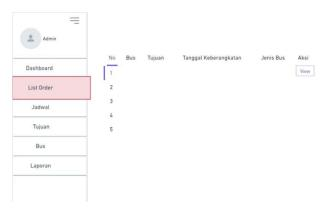


Fig. 8 Order List Page

2.3.4 User Sign In Page & Ticket Search Page This sign in page is for users to register or create an account before entering the home page to search for the required tickets. Users first create an account in order to enter the next page. And this ticket search page is only for users who want to book tickets. This page contains the date to be selected for the user's departure, origin city, destination city and how many seats are needed.

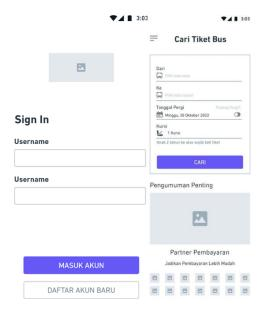


Fig. 9 User Signin & Ticket Search Page

2.3.5 Class Selection Page & Seat Selection Page This page contains classes and their prices. Users can choose a class according to their needs. This seat selection page can be used by users to select seats that are still available.

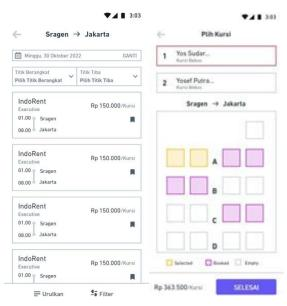


Fig. 10 Class Selection Page & Ticket Search Page

#### 2.3.6 Order Page

This page is used by users when they have placed an order and will make a payment.

		▼▲ 🛔 3:03
~	Checkou	t
When		
🔽 Date &	Time	Date & Time
Termin	al	Pilangsari, Sragen
Item		
🖌 Seat M	No. A1	Rp 150.000
Seat M	No. A2	Rp 150.000
Asuransi Pe	rjalanan	Rp 13.500
Total		Rp 363.500
Pilih Met	ode Pembayar	ran 🗸
	BAYAR SEKAR	RANG
	BATALKAI	Ν

Fig. 11 Order Page

# 3. RESULT AND DISCUSSION

#### 3.1 Assumption

The app can be used by both users and admins. users use the mobile app while admins use the website.

#### 3.2 Hypothesis

This hypothesis is based on assumptions obtained and proven in the research stage. The hypothesis of this research is "Mobile Application for Bus Ticket Booking Effectiveness".

#### 3.3 Run an Experiment

In the implementation of this application design where the android application is designed using the Flutter framework while the website is designed using the PHP programming language. The database used in this application is MySQL. MySQL Cluster is a widely used clustered database used to store and manipulate data which has a shared-nothing clustering for the MySql database management system providing high availability and high throughput with low latency [17]

#### 3.3.1 Login Admin Page

The login page is the process to enter the online service to go to the next page. On the login page there is email and password input.



Fig. 12 Login Admin Page`

#### 3.3.2 Admin Dashboard Page

This dashboard page is a page after the admin has successfully logged in. On this page the admin can process data for bus scheduling for customers.

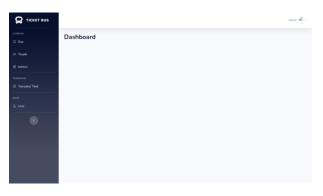


Fig. 13 Admin Dashboard Page

#### 3.3.3 Bus List Page

The bus list page can be managed by the admin. This page is used to enter the bus name, police number, capacity and bus class.

😭 тіскят аця						Add a
	Daftar Bus					
	Talatio Bas					Territori Cala 🕈
	Stow_10_+ stbas					Seeds
	Nama Bas	Pi Norear Polad	🐃 Kapaskas	<ul> <li>Kalas</li> </ul>	∿ Alal	
	Tes Ros 1	AR 1394.9A	30	Reneri	What Prais	
	Tes Ros 2	AR 2345.0A	20	Randoos	West Street	
	Tes Ros 3	AB 4517 NA	30	Depend	West Brans	
	Stewing Life 3 of 3 anti-					Previou: 1 Next

Fig. 14 Bus List Page

#### 3.3.4 Route List Page

This route list page can only be managed by the admin. On this page there are routes and fares.

				Addres MR
	Daftar Trayek			
6 3 april	Takin Tayat			Territori Ceta 🕈
	Stow 22. + we as			Search
	Toyek	<ol> <li>Tarr</li> </ol>	Alat	
	Ingia - Sein	Pp. 55(500	West Trees	
	ingh - Scapes	Rp. 22(220	Mark Briss	
	Ingia-Winegili	Pp. 12(020	West Breeze	
	Ingia - Weengal	Pp. 10(510	Mark Briss	
	Stewing Lite 4 of 4 prices			Previous 1 News

Fig. 15 Route List Page

#### 3.3.5 Schedule List Page

The bus schedule list page can be managed by the admin. This page can add bus names and routes that have been inputted as well as the date and time of departure.

									7 0 <b>(</b>
TICKET BLS									Add to b
	Daftar Jadwa	4							
	Tata in Jackweit							Territe	Cela +
	\$76+(12-+) \$103							Search	
	Namatha	<ol> <li>Tayak</li> </ol>	15 Hirgs	Sin Kuni 15	Tanggel Operael 11	Jam Kabarangkatan 🥂	Akt		
	Tris Ros 1	log)r - Solo	Ro. 20,000	20-4si 30	2022-10-29	10.7040	(21)+1	Eters Eterse	
	Tris Bas 2	lagis - Térangki	Fp. 10,000	21-4si 20	2023-10-29	101000	12141	Intern Bigerre	
	Staning 1 to 2 of 2 o	uting.						Previous	l Next
									-

••• Q 1000.00	approximation in a				
€ → 0 (0.1223.E	180004aperenindiva(*)			0	
					Harry WE ;
Canada D. Bas	Laporan Jadwal				
- T276	Neva Bus Tes Bus 1	Troyek Jogja - Selo	Tinggal Keberingkitan 2023-10-29		
= inter	Kelan Bearcomi	KestTepper 2 dari 30	10,80.00		
Taxaan E. Taxabi Tax	Neterlandstan AB 1234 BA	Firster Rg. 50.030			
	Table Terrario Letwo				
	No Trans	Pulanggan	herer Sani	Solut Perdavarde	
Lapense	TE-6-2	0 me Ad	2	Let B	
•	1106-12	Garcarg Catyo	28	Hananggu Panibasanan	
	Pair: PDF				

#### Fig. 16 Schedule List Page

#### 3.3.6 Transaction List Page

This transaction list page is a page to display order data that has been made by customers. On this page the admin can change the payment status. This page contains the transaction number, customer name, bus name, route, seat number, departure time, date and payment status.

	Daftar T									Tambah D	hata
	Show 10							Search:		Tarrickan C	
si Tiket	No Trans Ti	Pelanggan 1	Bus 11	Trayek 1	Nomor Kursi II	Jam Keberangkatan	Tanggal 11	Status Pembayaran		Aksi	
	TRX-7	Lalo	Indorent	Jogja - Jakarta	4	06:30:00	2023-01- 04	Menunggu Pembayaran		₿ Edit	Hap
	Showing 1 t	o 1 of 1 entries							Previ	ous 1	ŀ

Fig. 17 Transaction List Page

#### 3.3.7 User List Page

On this page the admin can see users who have registered. This user list contains name, email, ID number, phone number, and access rights.

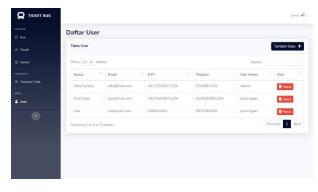


Fig. 18 User List Page

#### 3.3.8 Financial Statement Page

This page contains a report on bus ticket sales at PO Yani Transport. On this page the admin can view and print the report. There is a print button that is used to print the report in the form of a downloadable PDF.

⇒ 0 0 12 cl	E4 ECCOMPLATION					0 * • * * * *
TICKET ALS		Miles strate houses house LAPON VI INFORMATION Automation of Negatian Address of the Automation Automation of Negatian Address of the Automation Address of the Automation Address of the Automation Address	Print		1000	Jacob B
	Lapc	Dec. Ru	<b>Derikation</b>	B Sea arror	*	
	Lapt	Ten Bur Bole Show File Treet Tened Ine Ten In Bur Gound AB 12-84 Style Stor 200 F. 9 (53:00)	141	74	×	
		Trad biomet	10.71	Peted	-	
	Data	Tert Jacobi Penergang Pendapana Papakana 1 Apakana	10.00			
	Nama					7.47
		Mite Peringing Netherator Message Perinkan State Peringson				Rp. 50,200
		1951 Financia I familiari 1951 - Rockey Carlos II Process Finlance				
	Detai					
	7.4					
						100.000
	Dafta					
						a spar in t
						5
		PERMIT		freed.	No.	rtis/area

Fig. 19 Financial Statement Page

# 3.3.9 Customer Login Page and Registration Page

On this login page, customers who already have an account can enter the registered email and password. If you do not have an account, you can register first by pressing the register button. On this page, users who do not have an account can register first by entering email, password, full name, telephone number and ID card number.

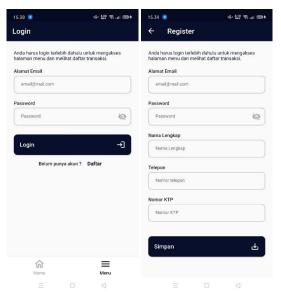


Fig. 20 Customer Login Page & Registration Page

# *3.3.10 Customer Home Page & Schedule Search Page*

On this page users can search for tickets by entering the desired departure location, destination, and date. On this page customers can select the desired bus with the class and price that is still available.

E-ticket	← Pencaria	an Jadwal
Mau pergi kemana hari ini ? Pastikan perjalananmu aman dengan memesan tik aplikasi e ticket.	Pencarian berda Jadwal akan dicari berda	<b>asarkan route</b> asarkan tanggal dan route berikut
Cari bus berdasar rute ?	Keberangkatan <b>9</b> jogja Tanggal <b>11</b> 2023-01-04	Tujuan 9
Tujuan		
Tanggal	Indorent AB 1234 UY Jogja - Jakarta	Wed, 2023-01-04
Cari	Eksekutif Rp 400.000	06:30:00 Tersisa 30
	Indorent AB 1235 VY Jogja - Jakarta Suite Class	Wed, 2023-01-04
<b>^</b> =	Rp 500.000	US:30:00 Tersisa 30
Home Menu		

Fig. 21 Customer Home Page & Schedule Search Page

# 3.3.11 Seat Select Page Display & Ordering Page Display

On this page, customers can select seats that are still available. After selecting a seat, customers can place an order. On this page customers can see the results of orders that have been made.

Nama Bus     Indoren       Pengemudi     Kelas     Suite Class       1     2     3     4       5     6     7     8	15.40 🙁		-9	• 9.19 🖘I 🞯 4	15.41 🖸	
Indorent AB 1235 YY       Wed, 2023-01-04       Stransaksi         Jogja - Jakarta Bulis Class       Wed, 2023-01-04       Bukki Transaksi         Rp 500.000       Tersisa 30       Bukki Transaksi         Pengemudi       Referengikatan       Underset         1       2       3       4         5       6       7       8         9       10       11       12         13       14       15       16         13       14       15       16	← Pilih	Kursi			Pesanan B	erhasil
Butti Transaksi     TRX-7       Rp 500.000     Tersisa 30     Bukti Transaksi     TRX-7       Rengemudi     Rengemudi     Kelas     Suite Class       1     2     3     4       5     6     7     8       9     10     11     12       13     14     15     16					Segera lakukan pemba	a telah berhasil. ayaran untuk menyelesaikan
Pengemudi     Kelas     Suite Class       1     2     3     4       5     6     7     8       9     10     11     12       13     14     15     16		arta		23-01-04	Bukti Transaksi	
Pengemudi     Kelas     Suite Class       1     2     3     4       5     6     7     8       9     10     11     12       13     14     15     16	Rp 500.0	00		Tersisa 30	Kode Transaksi	TRX-7
Pengemudi       Trayek       Jogja - Jakarti         1       2       3       4       Keberangkatan       Wednesday, 04 Jan 202         5       6       7       8       Total       Rp 400.000         9       10       11       12       *Leikuken penchapteren melasimal 2 jam sebekern keberangkatan jara dida maka transaki akan dibataka secaro otomatia.       Seak to Home					Nama Bus	Indorent
1         2         3         4         Tanggal         Wednesday, 04 Jan 202;           1         2         3         4         Wednesday, 04 Jan 202;           5         6         7         8         Total         Rp 400.000(           9         10         11         12         "Lakkar penbayean makatral 2 Jan sebelam keberangkatar, ika tidak maka tamaktral akar abstalaa           13         14         15         16         Back to Home				and the second	Kelas	Suite Class
1         2         3         4         Veduresday, og Jan 202.           1         2         3         4         Jan Keberangkatan         06:30:00           5         6         7         8         Total         Rp 400.000           9         10         11         12         *Lakskar penbagsara raskata at an abelaran keberangkatan, ika istak mala temakata at an abelaran keberangkatan ika istak mala temakata at an abelaran ika istak mala istak istak mala temakata at an abelaran keberangkatan ika istak mala istak istak mala temakata istak			Pe	engemudi	Trayek	Jogja - Jakarta
5     6     7     8     Total     Rp 400.000       9     10     11     12     *Lakkan periodynam mekanal 2 par sebelum kechanal 2 pa					Tanggal Keberangkatan	Wednesday, 04 Jan 2023
9     10     11     12       13     14     15     16   Total Rp 400.000 *Lakukar pembayuan makaimal 2 jam sebelum kedemangkaran, jela rolak maka transakir atkar distaka secara olomatik. Back to Home	1	2	3	4	Jam Keberangkatan	06:30:00
13 14 15 16 Back to Home >	5	6	7	8	Total	Rp 400.000
Back to Home	9	10	11	12	keberangkatan, jika tidak	aksimal 2 jam sebelum maka transaksi akan dibataikan
	13	14	15	16		
	17	18	19	20	Back to Home	>
	21		22	24		

Fig. 22 Seat Select Page Display & Ordering Page Display

#### 3.3.12 Payment Page view

On this menu page, customers can make the desired payment selection, namely by transfer or cash method.

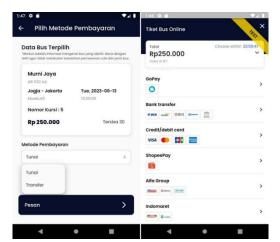


Fig. 23 Payment Page View

#### 3.3.13 Menu Page & Profile Page

On this menu page, customers can change personal data and view a list of transactions and exit the account. On this page users can change their personal data and change their profile picture.

15.39 💌	今號 എ.11 圖4	15.42 🔞	
Menu		← Pofile	
Layanan			
Data Diri			
Daftar Transaksi		V	<b>y</b>
Pusat Bantuan		Lal Iala@ma	
Cara Transaksi		Data Diri	
Term and Condition		Telepon 0812346584	
		Nomor KTP 048465645	
Keamanan		048403043	
Log Out		Edit Profile	
		🚍 🖉 Perbarul Data Diri	
		Perbarul Foto Profil	e
Home	■ Menu		
	$\lhd$		4

Fig. 24 Menu Page & Profile Page

#### 3.3.14 Transaction List Page Display

On this page customers can view transactions that have been made

Daftar Transak	aksi	
Indorent	#TRX-7	
Trayek Jogja - Jakarta	Tanggal Wed, 2023-01-04	
Status Menunggu Pembayaran	Jam 06:30:00	
Rp 400.000		

Fig. 25 Transaction List Page Display

#### 3.4 Discussion of Result

System testing is done using the Black Box method. There is a survey that indicates 45% of development cost is spent on software testing [18]. The goal is to test the suitability of the results of making the system against the analysis of the needs that have been made before.

#### **Table 1 Black Box Testing**

No	Feature Name	Expected Result	Results that occur	Status
1	Login	Successfully login and proceed to the dashboard page	Successful login and after successful login, proceed to the dashboard page.	Successful
2	Bus Data Input	is successful	The bus data input results are successful and listed in the bus data table.	Successful
3	Route Data Input	input is	The route data input results are successful and registered in the route data table.	Successful
4		The schedule data input is successful and listed in the schedule data table.	The schedule data input results are successful and listed in the schedule data table.	Successful
5		Successfully display transaction data and change payment status.	The result of displaying transaction data and changing payment status is successful.	Successful
6	Display User Data	Successfully display user data	The result of displaying user data is successful.	Successful

# 4. CONCLUSION

Based on the implementation and testing in the previous chapters, the following conclusions can be drawn:

- 1. This system can make mobile-based bus ticket reservations without the need for customers to come directly to the bus agent. Making it easier for customers to get the latest information about ticket prices and departure schedules.
- 2. This system also provides benefits for agents in promoting the transportation services they offer. In addition, this system also makes it easier for agents to organize schedules.
- 3. The output of this system can be in the form of presales reports and customer data reports.

#### 5. REFERENCES

- [1] N. Shariffudin, M. Azinuddin, N. E. Yahya and M. H. Hanafiah, "Navigating the tourism digital landscape: The interrelationship of online travel sites' affordances, technology readiness, online purchase intentions, trust, and E-loyalty," Heliyon, vol. 9, no. 8, pp. 1-14, 2023.
- [2] S. Suginouchi, Y. Nii and H. Mizuyama, "Dynamic restaurant reservation method using Scheduling Dutch Auction for addressing social distancing," Procedia CIRP, vol. 118, pp. 26-31, 2023.
- [3] T. Silva, R. P. Marques and G. Azevedo, "The Impact of ERP Systems in Internal Auditing: The Portuguese Case," Proceedia Computer Science, vol. 219, pp. 963-970, 2023.
- [4] S. Zheng and C. Jiang, "Real options in transportation research: A review," Transport Economics and Management, vol. 1, pp. 22-31, 2023.
- [5] X. Z, D. Q, M. Y and F. W, "A comparative analysis of major online review platforms: Implications for social media analytics in hospitality and tourism," Tourism Management, vol. 58, pp. 51-65, 2017.
- [6] K. Molodetska, S. Veretiuk, M. Gregus, S. Fedushko and Y. Syerov, "Simulating the interaction of social internet services actors using irregular attractors," Procedia Computer Science, vol. 198, pp. 688-693, 2022.
- [7] M. Ohyver, J. V. Moniaga and I. Sungkawa, "The Comparison Firebase Realtime Database and MySQL Database Performance using Wilcoxon Signed-Rank Test," Procedia Computer Science, vol. 157, pp. 396-405, 2019.
- [8] B. Xin, C. Yan and Y. B. M. Cao, "Facilitating innovation in the API economy: Privacy-enhanced and novelty-aware

API recommendation for enterprises," Journal of Innovation & Knowledege, vol. 8, no. 3, 2023.

- [9] J. S. Wang, "Reconfigure and evaluate consumer satisfaction for Open API in advancing FinTech," Journal of King Saud University - Computer and Information Sciences, vol. 35, no. 9, 2023.
- [10] F. Orejas and S. Perez, "Architectural Connectors for Sequence Diagrams," Electronic Notes in Theoretical Computer Science, vol. 206, pp. 111-131, 2008.
- [11] A. Ahonen, M. d. Koning and e. al, "An exploratory study of software engineering in heavy-duty mobile machine automation," Robotics and Autonomous Systems, vol. 165, 2023.
- [12] C. Calero, J. Mancebo, F. Garcia and e. al, "5Ws of green and sustainable software," Tsinghua Science and Technology, vol. 25, no. 3, 2020.
- [13] A. E. L. Presser, J. M. Young and D. Rosenfeld, "Data collection and analysis for preschoolers: An engaging context for integrating mathematics and computational thinking with digital tools," Early Childhood Research Quarterly, vol. 65, pp. 42-56, 2023.
- [14] S. M. Cheema, S. Tariq and I. M. Pires, "A natural language interface for automatic generation of data flow diagram using web extraction techniques," Journal of King Saud University - Computer and Information Sciences, vol. 35, no. 2, pp. 626-640, 2023.
- [15] S. Seiferman, R. Heinrich, D. Werle and R. Reussner, "Detecting violations of access control and information flow policies in data flow diagrams," Journal of Systems and Software, vol. 184, 2022.
- [16] J. Cohen and J. Gil, "An entity-relationship model of the flow of waste and resources in city-regions: Improving knowledge management for the circular economy," Resources, Conservation & Recycling Advances, vol. 12, 2021.
- [17] S. Tummalapalli and V. r. Machavarapu, "Managing Mysql Cluster Data Using Cloudera Impala," Procedia Computer Science, vol. 85, pp. 463-474, 2016.
- [18] IPA, "Report of industry actual servey for Embedded Software in 2009," METI, 2009.